Monogramming 101

Christy Burcham
BERNINA of America





Today's Lesson

- → Monogram Rules
- → How to Create Monograms
 - With Pre-made Designs
 - Using Your Machine's Lettering
 - With BERNINA Software 8.2
 - With BERNINA Toolbox
- → Stitching on a Towel





What Should I monogram?



















3-Letter Monogram "Rules"



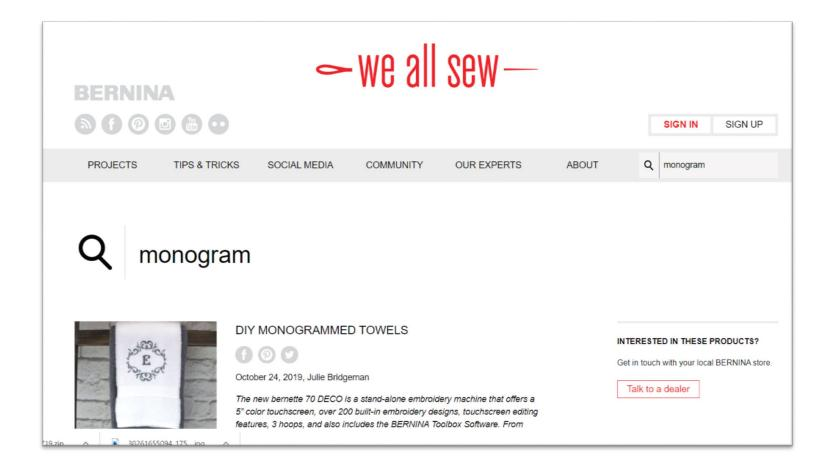


CBK





Learn more on WeAllSew.com



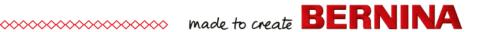




Embossed Embroidery on WeAllSew







Using Pre-made Monograms

EmbroideryOnline.com

Essential Monograms #12719







Creating Monograms with Your Machine Lettering








Monograms with BERNINA Software 8.2



Font credit: "Free Monogram" by Kelvin Ma www.dafont.com





Monograms with BERNINA Toolbox (Video)







Monogramming on a Towel

- → Measure up from the bottom of the towel or the top of the towel band to the BOTTOM of the monogram
- → Bath Towels
 - 4" above the hem
 - 2" above the border
- → Hand Towels
 - 2" above hem
 - 1" above border
- → Place opposite the label






Stitching Your Monogram (Video)



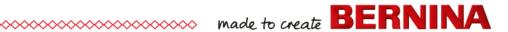




Questions







Thank you!





