

BERNINA Firmware Release B 710 / 750 QE / 780 – V35.13.10

Steckborn, 23th of March 2015

Information on Firmware Update

The firmware for the BERNINA B 710 / 750 QE / 780 has been updated and optimized. In this release note only the most relevant changes are listed.

Note:

BERNINA recommends all their customers of the corresponding product class to always use the latest software (Firmware release) as we keep on improving it according to customer feedback and wishes, considering new features, general optimization as well as a removal of defects to ensure the best possible sewing and embroidering experience on the BERNINA Product.

Important:

One very important enhancement in this software release is re-programming of the initializing software.

This improvement ensures that the machines always boots and in the future it won't be that the customer has to return the dealer because of this issue.

1. Functional Improvements

- Embroidery function "Endless embroidery" (only B 780)

The function "Endless embroidery" can now also be selected in the embroidery mode and allows a continued embroidering of already started borders, even if the machine has been switched off and on again. This improvement enables the user to interrupt border projects (when the machine is switched off) and to restart at the same point (the machine is switched on again).

Mode of operation:

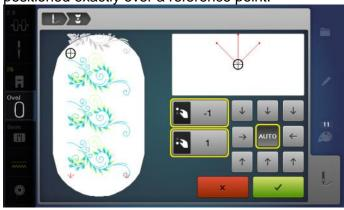
1) Create a border featuring a reference motif. Embroider and complete the reference motif. Save it afterwards and switch the machine off.



2) Switch the machine on again, open the embroidery motif in your personal memory and change to the embroidery mode. Select "Endless embroidery" and an animation indicates that the material has to be re-hooped. Confirm.



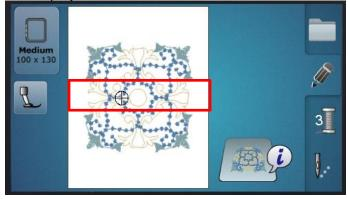
3) The embroidery hoop is moved near the last stitch. Via the multifunction knobs the horizontal and the vertical position of the needle in the embroidery hoop can be adjusted so that it is positioned exactly over a reference point.



4) Now the border embroidery can be resumed at the correct position.

- Embroidering – inactive area in the editing mode (only B 750 QE)

A particular part of the area within the editing mode didn't respond to contact. As a consequence the embroidery motifs couldn't be moved with the finger or the touchscreen pen on the display. This issue has been fixed.



- Embroidering – Embroidery speed optimal/maximal

The function is now visible all the time, independent on the attached embroidery hoop.

- Embroidering - Loss of embroidery position

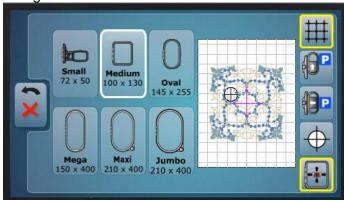
There won't be any loss of embroidery position during an interruption of embroidering the letters of the "Puffy" font

- Embroidering – Embroidery color chart

The color chart of the thread brand "King Star" has been updated in the embroidery mode.

- Embroidering – Grid function (B 750 QE)

The grid function has been included in the embroidery mode.



- Sewing - Message "Too much fabric below the presser foot"

The user has to confirm the message that the fabric being sewn is too thick manually to continue sewing. This is necessary for reasons of safety

- Sewing - Combi mode

Various optimizations and improvements have been done:

- Elongation of patterns which are arranged in the combination
- Securing between two patterns of a combination
- Directional sewing in the combination (only B 780)
- Combining monograms in different sizes (only B 780)

- Sewing & Embroidery - Selection of presser feet

The presser feet #97 / 97D (only B 780) and the Embroidery foot #15 (only B 780 and B 750 QE) have been added to the presser feet selection list.

- Creative consultant - Messages

The content of the creative consultant has been generally adjusted and enhanced.

- Settings - Language support

The language Chinese is now in the complete software available (only B 780).

2. Improvements concerning the sewing quality

- Sewing-on stitches in the swing mode

The formation and the thread tension of the sewing-on stitches in the sewing mode have been adjusted and optimized.

Sewing start

The machine starts sewing only when the presser foot is completely lowered onto the fabric.

- Safety improvements with the dual transport and sideways motion

Simultaneous use of dual transport and sideways motion is no more possible for reasons of safety. When trying to use both options of transport at the same time, an error message will appear and the machine won't start.

- Backstitching reverse sewing

This function has been optimized and adjusted.

- Stitch optimization

- The stitch # 29 "Blind stitch narrow" can also be sewn with the selected foot # 5 now.
- The stitch # 1328 "Handlook quilt stitch" has been optimized concerning the basic settings of the thread tension for a better quality of the stich formation
- Stitch # 4 "Running stitch" has been corrected (only B 750).

- Piercing power in general

Due to adjusting the motor control of the machine, the piercing power has been increased and optimized. Therefore the user has the possibility to sew thicker fabrics than before.

3. Technical improvements

- Transferring very large embroidery motifs via ADX

When very large embroidery motifs are transferred from the PC via a USB cable (ADX), there won't be any faults anymore. The available memory capacity has been increased for this application.

- Step motor noises

To reduce the noises of the step motor optimally the step motor configuration has been customized. The whistling, which has occasionally occurred, could have been rectified. The sewing performance of the machine is not affected by this customization.

- Acoustic signal for BSR

The acoustic signal for BSR isn't activated anymore by operating the thread cutter.

- Bobbin thread sensor

The bobbin thread sensor in sewing mode is fully functional (only B 750 QE).

- Quilt Motion

There has been an improvement and optimization concerning the connection between the sewing machine and the automation software and hardware.

BERNINA International AG endeavors to keep improving and optimizing their products basing on customer feedback and the latest technical developments.

Kind regards,

BERNINA International AG Steckborn, Switzerland