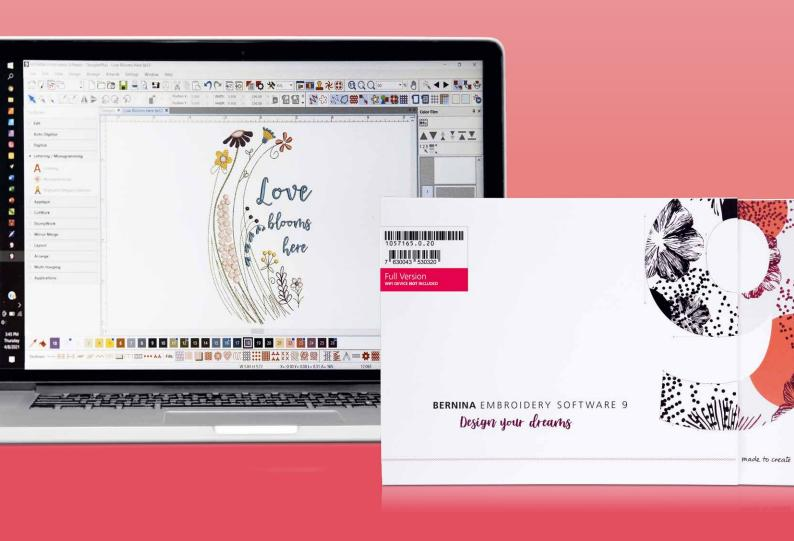
YOUR DREAMS COME TRUE





BERNINA made to create

Design your dreams. Create your ideas. Start embroidering!

BERNINA Embroidery Software 9 has both the long time embroiderer and the BERNINA Software novice in mind. It opens the door to outstanding and creative embroidery and is available in two levels: DesignerPlus offers all the great new and incredible embroidery features for creatives, who want to design unique motifs. Embroiderers who own previous versions can update their older BERNINA Embroidery Software to BERNINA Embroidery Software 9 to get all the great new features. Creator, the second level, is the entry to embroidery, giving the upcoming embroiderer all the tools needed. You can use Creator to start your embroidery projects as well as edit and alter designs to create something personal and valuable to you. And if you're ready for it, you can easily upgrade from Creator to DesignerPlus any time.

BERNINA Embroidery Software 9 offers numerous new features designed to make creating embroidery fast, easy and rewarding. Both levels offer a variety of new options and possibilities, including WiFi functionality. This new feature requires the BERNINA WiFi Device, which is offered as an optional accessory for both software versions. Creating new designs has never been so easy. Embroidery has reached a new level!







"Finally I can create my most memorable designs."

SUE O'VERY, EMBROIDERY AND GARMENT DESIGNER AKA "SOOKIE SEWS"

Sue O'Very is not only a very creative person but also a real sewing and embroidery enthusiast from Florida, USA. As a costume and fashion designer she traveled the globe before she started running her own business in 2010 under the label "Sookie Sews". Sue has been digitising for over 25 years, designing creative embroidery embellishments. Now with the BERNINA Embroidery Software 9, she has found the software that matches her imagination.







NEW FEATURES YOU'LL JUST LOVE

EASY INSTALLATION

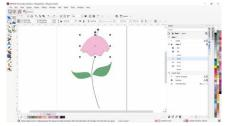
Installing BERNINA Embroidery Software 9 has never been easier or more flexible thanks to the improved installation process. In a snap, the software is installed on your computer. Plus, you can use the software on multiple computers just by signing in and out.

HOME SCREEN

After opening BERNINA Embroidery Software 9 you will notice an informative and interactive home screen that offers links to tutorials and new projects.









WIFI FUNCTIONALITY

Send your designs to your machine effortlessly with the new WiFi functionality. The BERNINA WiFi Connector is developed to wirelessly manage and transfer your embroidery designs. This seamless process enables you to do all your creating on the computer, in any room of your house, and then send it to your embroidery machine for stitching. Whenever your embroidery design is ready for stitching out, you just start the process with a click. This new feature requires the BERNINA WiFi Device, which is offered as an optional accessory for both software versions. With the B 790 PRO with WiFi connectivity, embroidery designs can be transferred directly to the machine, or the other way around.

CORELDRAW SE (DESIGNERPLUS)

If you wish to start with a new graphic, simply open the latest version of the graphic program CorelDraw SE, which is included with DesignerPlus level – and get your own drawings in a breeze. Thousands of graphics can also be downloaded via Connect Docker. The Creator does not include CorelDraw SE but you can use graphics by opening them directly on the worktable as readyto-go designs. In both levels many new graphics have been added that you can choose from. Once the design is open, use the new features to have fun creating, editing and designing your personal embroidery design.

AUTO-DIGITISING AND MANUAL DIGITISING

With both DesignerPlus and Creator level, you have the ability to take artwork and turn it into an embroidery design. This is done using the powerful, updated Auto-Digitising and Manual Digitising tools. In just a few clicks your artwork is ready to stitch. With Manual Digitising you can create your embroidery design from a sketch and digitise it manually. This allows maximum flexibility right from the beginning, using a plethora of stitch settings and effects. DesignerPlus offers even more specialties, like Keyboard Design Collection, Quilt Design Application, Cross Stitch Design Application, Multi-Hooping, PunchWork and Couching.









FULL EDITING

Both levels offer full editing tools providing you with unlimited flexibility to alter and customise your embroidery designs. For example, you can add special fill effects, change colours or re-size. With its great new features the BERNINA Embroidery Software 9 opens a wider range of creativity than ever before. The Full Editing feature offers the new Branching and Weld tools. With the Branching tool you don't have to think about the most efficient stitching sequence and connectors as this does it for you. Digitisers often want to combine or weld multiple objects into one which is easy with the new Weld tool.

FONTS


You can access lettering from a separate toolbox for lettering and monogramming. Many new fonts have been added to the BERNINA Embroidery Software 9 to give you over 100 fonts – including elegant, contemporary handwritten styles. To ensure the best quality, the recommended size for each font is displayed in the dialog box and the size in the preview is changeable from small to large. The font selection window shows recently used fonts at the bottom for more ease of use. Adding fonts has never been so flexible.

KEYBOARD DESIGN COLLECTION

If the 100 plus fonts provided are not enough, you can expand your lettering capabilities limitlessly with the new Keyboard Design Collection. With this versatile new feature, you can map existing alphabet designs to the keyboard, so you can type them directly on screen. No more combining designs one by one! You can even digitise your handwriting or your own alphabets from scratch! Five additional Keyboard Design Collection fonts are included in DesignerPlus.



MANY MORE FEATURES TO FNJOY



MULTI-HOOPING

Creating large designs is simple using the Multi-Hooping feature which automatically places more than one hoop when necessary. It places hoops to cover the entire design, fitting as many objects as possible into each hoop position. You can preview all hooping sequences and save it as a complete design or as separate multi-hooping machine files.



COLOUR MANAGEMENT

Palette positions are numbered for easy reference within the Colour Management system and the colour wheel features a range of colour options. It has never been easier to pick the right colour and fill objects with the help of the numerous choices within the palette (56 + 3 appliqué). The chosen colours are tagged with a blue marker.



INTEGRATED DESIGN LIBRARY

This powerful search engine ensures quick access to all designs and provides enhanced design management. It makes it easy to browse, group and search for designs or get inspired. From here you can also directly send your designs to the BERNINA WiFi Device (optionally available) for stitch-out.



3D EMBROIDERY

The Colour Photo Stitch and Automatic Digitising features turn your favourite photo into a detailed embroidery design in just a few steps. With Puffy Lettering add outstanding 3D effects to embroidered letters and with the enhanced CutWork function create beautiful Eyelet Embroidery and Appliqué. The Globe Effect turns flat embroidery into a 3D design and with Couching, create stunning 3D effect with wool.

AUTOMATED QUILT BLOCK LAYOUT

Embroidering on quilts is also easy with the Automated Quilt block layout feature. The automatic quilt background stitching is used to create "echo" quilting designs, like scroll-clipped or stipple-filled quilt blocks. And you get quilt block sizing and positioning aids.

APPLIQUÉ

Enjoy the extensive tools to create appliqué and convert any shape into an appliqué design with just one click. Even creating appliqué with holes inside is now easily possible. Want to cut the fabric with the CutWork tool or a cutting machine? No problem as you can save an extra cutting file directly from the embroidery canvas.

EASY POSITIONING

The positioning feature makes it easy to place designs where you want them. Just set the design worksheet and add a template to your preview, then move and rotate the design within the hoop and use the advanced print preview options. Use the hoop template and basting stitch markers for exact positioning.

USER-FRIENDLY INTERFACE AND IMPROVED FEATURES

All the incredible software features are easy to use and navigate with the user-friendly interface. The menu is intuitive and easy to manage. You have the choice between small or large icons for a perfect view and the tool names and functions can be displayed if desired. It's possible to open more than one design at a time with easy switching between designs via the design tabs.

GENERAL FEATURES	Designer Plus	Creator	Free Trial
Windows® 10/11 compatible	✓	✓	✓
Mac with Boot Camp and Windows® 10/11	✓	✓	✓
NEW Home Screen	✓	✓	✓
NEW Online help manual	✓	✓	✓
Automatic updates	✓	✓	-
CorelDRAW® included (SE 2021)	✓	-	-
BERNINA Cross Stitch Program	✓	-	✓
BERNINA Quilter Program	✓	-	✓
Built-in designs	930	384	45
NEW Easy sign in/out, for use on different computers	✓	✓	-
Multi-Hooping, automatic or manual	✓	-	✓
Embroidery Library with search and group capability	✓	✓	✓

LETTERING & MONOGRAMMING			
Built-in embroidery fonts	104	60	11
NEW Built-in Keyboard Design Collection fonts	5	-	-
3D fonts (Puffy Lettering)	✓	✓	✓
True type and open type fonts	✓	✓	✓
Single letter editing (resize, reshape, skew, colours)	✓	✓	✓
Baseline Options/Lettering Shapes	6	6	6
Auto Kerning for True Type Fonts	✓	✓	✓
NEW Keyboard Design Collection (create own fonts)	✓	-	✓
NEW Recently used fonts displayed in the font list	✓	✓	✓
NEW Size recommendation in Object Properties	✓	✓	✓
Design templates for monograms with 1 to 3 letters	✓	✓	✓

EDIT AND CUSTOMISE			
Edit designs, objects and individual stitches	✓	✓	✓
Easy to switch between Fill, Outline and Stitch Types	✓	✓	✓
Combine designs and lettering objects	✓	✓	✓
Break Apart (including lettering)	✓	✓	✓
Rescale Designs	✓	✓	✓
Rotate and skew	✓	✓	✓
Reshape objects and outlines	✓	✓	✓
Mirror Merge tools	✓	✓	✓
Wreath and Kaleidoscope tools	✓	✓	✓
Array & Reflect	✓	✓	✓
Add Holes/Fill Holes	✓	-	✓
Add Multiple Stitch Angles	✓	✓	✓
Knife tool	✓	✓	✓
NEW Weld tool	✓	✓	✓

VIEW / VIEW DESIGNS			
Show icons with or without tool names, large or small	✓	✓	✓
Realistic preview of designs	✓	✓	✓
Hoop selection with realistic display	✓	✓	✓
Hoops filtered by machine type	✓	✓	✓
Create your own hoop sizes	✓	✓	✓
Show/hide grid	✓	✓	✓
Show Quilt Block	✓	-	✓
Colour Palette	✓	✓	✓
Thread matching across thread brands	✓	✓	✓
Thread Charts (new charts added/updated)	✓	✓	✓
Stitch Player	✓	✓	✓
Toggle between inches & metric measurements	✓	✓	✓

DESIGN OPTIMISING			
Apply custom or auto fabrics	✓	✓	✓
Always trim/Never trim	✓	✓	✓
Set Trim Distance	✓	✓	✓
Underlay options/Multiple underlay	✓	✓	✓
Start/End point positions	✓	✓	✓
Re-sequencing objects or colours	✓	✓	✓
Auto and manual density	✓	✓	✓
Easily remove overlaps	✓	✓	✓
NEW Branching tool	✓	✓	✓
Pull compensation	✓	✓	✓
Apply closest join	✓	✓	✓
Travel on edge	✓	✓	✓

STITCH TYPES, EFFECTS & 3D TECHNIQUES	Designer Plus	Creator	Free Trial
Basic fills	32	32	32
Special fills	892	562	892
Basic outlines	9	9	9
Special outlines	700	-	700
Alternating pattern fills	✓	✓	✓
Create pattern fills	✓	-	✓
Design buttonholes (single or multiple)	✓	✓	✓
NEW Motif patterns from BERNINA machines	✓	-	✓
Add outlines & offsets effects	✓	✓	✓
Carving effect	✓	-	✓
Pattern Stamp	✓	-	✓
Colour Blending	✓	-	✓
Gradient Fill effect	✓	-	✓
Textured Edge effect	✓	✓	✓
Wave effect	✓	-	✓
Star Stitch effect	✓	-	✓
Quilt Backgrounds, 5 types	✓	-	✓
Morphing effect	✓	✓	✓
Elastic Fancy Fill effect	✓	-	✓
3D Globe effect	✓	-	✓
Trapunto	✓	-	✓
PunchWork (optional kit with foot #45 needed)	✓	-	✓
Couching	✓	-	✓
CutWork	✓	✓	✓
3D StumpWork	✓	-	✓
NEW Digitise Appliqué with/without holes	✓	✓	✓
NEW Combine Appliqué	✓	-	✓
NEW Convert to Appliqué	✓	✓	✓
NEW Export cutting-files (svg or exp)	✓	✓	✓

ARTWORK CANVAS DESIGNING			
Artwork included	497	172	24
Multiple graphic formats supported	✓	✓	-
Quick Trace (centerline and outline)	✓	-	-
ART Strokes	✓	-	-
NEW Connect Content (free and purchasable designs)	✓	-	-
NEW Pointiliser	✓	-	-
NEW Picture effects	✓	-	-

DIGITISING			
Auto-digitising tool	✓	✓	✓
Instant Auto Digitising	✓	✓	✓
Magic Wand tools	✓	✓	✓
PhotoSnap	✓	✓	✓
Colour PhotoStitch	✓	✓	✓
Freehand Embroidery tools	✓	-	✓
Manual Digitising tools	✓	✓	✓
Shape tools (ellipse, rectangle)	✓	✓	✓

DESIGN HANDLING			
Direct machine connection with ADX	✓	✓	✓
Data Transfer via USB	✓	✓	✓
NEW WiFi connection (BERNINA WiFi Connector)	✓	✓	✓
NEW BERNINA WiFi Device	optional	optional	-
NEW Direct Design transfer to/from BERNINA 790 PRO via WiFi	✓	✓	-
Open and save designs in multiple formats	✓	✓	✓
Save design as image	✓	✓	✓
NEW Separate folder for designs, machine and cutting files	✓	✓	✓
Print worksheet, includes machine run time estimate	✓	√	√

The BERNINA Embroidery Software 9 packages consist of a USB stick and a product key card. The USB stick is used for software installation and the product key card for activation.

For more information about installation and system requirements visit ${\bf bernina.com/V9.}$



BERNINA

made to create

We reserve the right to makes changes to product features, equipment and design. Additional information available at your local BERNINA store.









