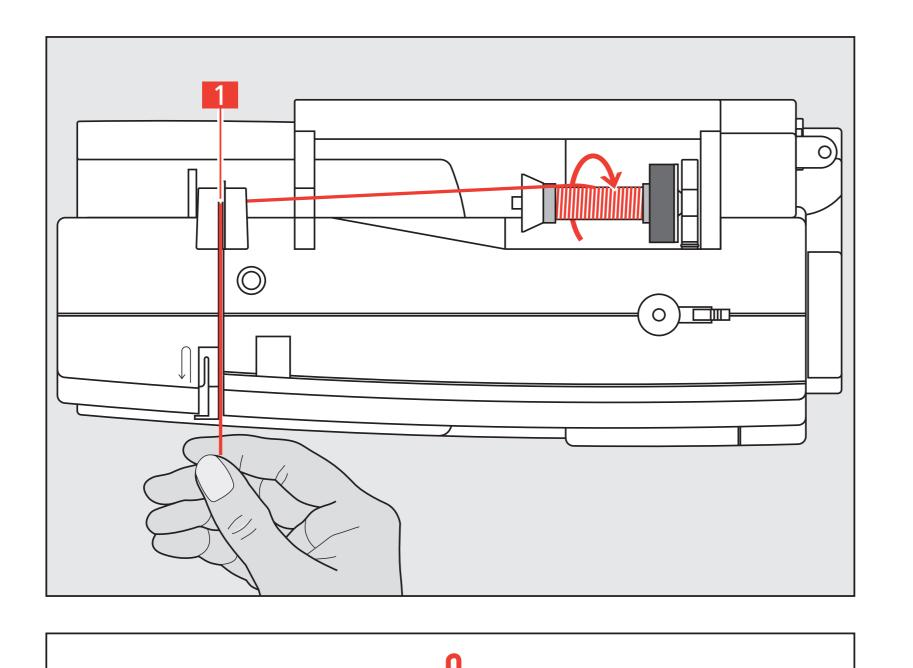
3

 $\left(\begin{array}{c} \bullet \end{array} \right)$

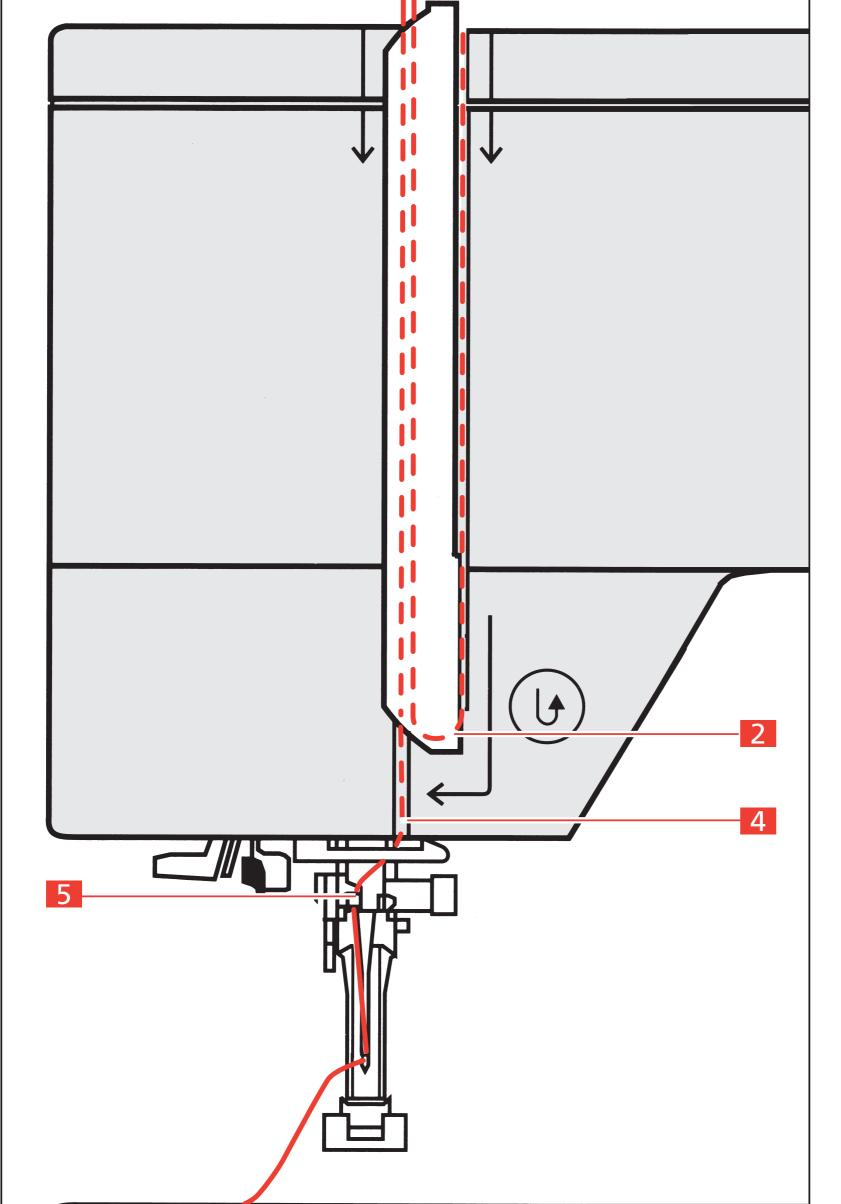
BERNINA®

Threading the upper thread directly from the spool to the needle




Instructions

- 1. Raise presser foot and needle.
- 2. Switch the power switch to «0» (Off).
- 3. Attach the foam pad.
- 4. Place spool on pin.
- 5. Place appropriate spool cap on spool. (diameter of spool determines disc size)
- 6. Take thread through rear guide 1.
- 7. Pull thread into thread tension slit.
- 8. Pull the thread down on the right of the take-up



cover to point **2**, then up on the left and into the slot on the take-up lever 3.

- 9. Pull the thread down and thread it through guides 4 and 5.
- 10. Thread the needle.



School consulting service



